

One Victoria



One Victoria is proof that the perfect home is more than bricks and mortar. Set over two blocks and finished to the very highest standards, its stylish collection of one, two and three bedroom apartments are the embodiment of modern city living.


However, the perfectly designed home needs to enjoy the perfect location to truly fulfil its potential. Conveniently, being just moments from Manchester Victoria station and the city centre, you quite literally have the best of Manchester on your doorstep.

One Victoria Great Ducie Street Manchester M3



One Victoria enjoys a prime location just north of the city centre in the Victoria District. As well as putting renowned areas such as the Medieval Quarter, Central Retail District and Northern Quarter within walking distance, its transport connections mean all of Greater Manchester is easy to reach.







The development itself is set over two blocks, One East and One West. Fronting onto Great Ducie Street and rising up 14 floors, One East is the taller of the blocks, boasting 84 apartments. As well as offering expansive views across the city from the upper floors, it plays host to a 10th floor roof garden, which is accessible to all residents. One West is 10 storeys high, with 45 apartments and is accessed via Mirabel Street.



Offering a stylish and contemporary canvas on which to make your mark, One Victoria is perfectly in tune with the expectations of modern city living.



The carefully curated palette of materials provide an elegant, yet welcoming ambience. Details such as the kitchen and living area's herringbone flooring and the inset carpet around the beds clearly display the attention-to-detail that has been lavished on these homes.

Convenience is just as important as comfort however. As such, One Victoria also boasts a daytime concierge service, so there'll be someone in when you're out. All the bespoke kitchen's appliances also come with 5-year warranties. These are homes that deliver on every level.

Computer generated image of an apartment is intended for illustrative purpose only and should be treated as general guidance only.

-05 Specification

Kitchens

- Bespoke modern custom designed kitchen
- Designer finishes and splashback
- Feature under-cabinet lighting
- Brass tap and cupboard handles
- Brass sockets and switches to the kitchen area
- Fully integrated CDA appliances
 (5-year warranty provided) including:
 - Dishwasher
 - Fridge freezer
 - Oven
 - Induction hob
 - Integrated microwave
 - Wine cooler*

Bathrooms

- Contemporary high quality white three-piece suite
- Black fittings
- Wall mounted wash basin and WC with concealed cistern and soft close seat
- Heated towel rail
- Ceramic part-tiled walls and flooring
- Mirrored wall

Common Areas

- Communal landscaped roof garden
- Dedicated reception to both One East and One West blocks
- Modern stylish design to entrances
- Floating concierge between One East and One West blocks
- Express elevators

Internal Finishes

- White satinwood internal doors
- Chrome ironmongery
- White emulsion to walls and ceilings
- Satinwood finish to internal skirtings and architraves
- Blackout roller blinds throughout
- White sockets and switches

Flooring

- Amtico flooring laid in a herringbone pattern to the kitchen, living, dining area and hall
- Amtico flooring laid in a straight plank to the bedrooms with an inset luxury grey carpet
- Tiling to bathroom and en-suites

Electrical

- Energy efficient recessed downlights
- Fibre optic broadband
- Lighting to the balcony
- Equipment to support provision of BT, Sky Q and Virgin Media in living areas and bedrooms
- App-controlled slim-line electric panel heaters

Sustainability

- Energy efficient recessed downlights
- Mechanical ventilation system with heat recovery
- Purge vent doors to all apartments
- Rooftop solar panels
- Intelligent lighting in communal areas

Security

- Video intercom entry system linked to your mobile
- CCTV for added security
- Daytime concierge
- Secure post boxes
- Secure parcel room

Bike Storage

• On-site secure bike storage

Warranty


• 10-year insurance backed warranty

*Integrated wine cooler fitted as standard to the two and three bed apartments.

These details are intended to give a general indication of the proposed specification. The developer operates a policy of continuous product development and reserves the right to alter any part of the development specification at any time. Where brands are specified the developer reserves the right to replace the brand with another of equal quality or better.











Consisting of two distinct blocks, One Victoria offers 129 superbly designed one, two and three bedroom homes. The taller of the blocks, One East's reception is on Great Ducie Street. It also plays host to a tranquil 10th floor roof garden which is open to all residents. Meanwhile, One West is accessed by Mirabel Street.

14–15 Site Plan

Great Ducie Street



16–17 3D Apartment Plans

TYPE A1

2 Bedroom, 2 Bathroom

Apts: E101*, E102, E209*, E210, E318, E426

NIA: 71.6sqm | 770.7sqft

Apts: E317*, E425*

NIA: 72.0sqm | 775.0sqft



TYPE A2

2 Bedroom, 2 Bathroom

Apts: E533*, E641*, E749*, E857*, E965*

NIA: 65.6sqm | 706.1sqft Balcony: 3.0sqm | 32.3sqft

Apts: E534, E642, E750, E858, E966

NIA: 65.2sqm | 701.8sqft Balcony: 2.9sqm | 31.2sqft



18–19 3D Apartment Plans

TYPE B1

3 Bedroom, 3 Bathroom

Apts: E103, E211, E319, E427 NIA: 87.7sqm | 934.0sqft



TYPE B2

3 Bedroom, 3 Bathroom

Apts: E535, E643, E751, E859, E967

NIA: 81.7sqm | 879.4sqft Balcony: 3.5sqm | 37.7sqft



20–21 3D Apartment Plans

TYPE C

2 Bedroom, 2 Bathroom

Apts: E104, E212, E320, E428, E536,

E644, E752, E860, E968, E1073,

E1176, E1279, E1382

NIA: 61.7sqm | 664.1sqft



2 Bedroom, 2 Bathroom

Apts: E105, E213, E321, E429, E537,

E645, E753, E861, E969, E1074,

E1177, E1280, E1383

NIA: 61.4sqm | 660.9sqft





22–23 3D Apartment Plans

TYPE E

1 Bedroom, 1 Bathroom

Apts: E106, E214, E322, E430, E538,

E646, E754, E862, E970, E1075,

E1178, E1281

NIA: 52.6sqm | 566.2sqft

Apts: E1384

NIA: 50.8sqm | 546.8sqft



TYPE F

1 Bedroom, 1 Bathroom

Apts: E107, E215, E323, E431, E539,

E647, E755, E863, E971

NIA: 51.2sqm | 551.1sqft

Apts: E108, E216, E324, E432, E540,

E648, E756, E864, E972

NIA: 51.5sqm | 554.3sqft



24–25 3D Apartment Plans

TYPE G

2 Bedroom, 2 Bathroom

Apts: W101, W206, W311, W416, W521,

W626, W731, W836, W941

NIA: 61.6sqm | 663.1sqft



TYPE H

1 Bedroom, 1 Bathroom

Apts: W102, W207, W312, W417, W522,

W627, W732, W837, W942

NIA: 37.4sqm | 402.6sqft



26–27 3D Apartment Plans

TYPE J

2 Bedroom, 2 Bathroom

Apts: W103, W208, W313, W418, W523,

W628, W733, W838, W943

NIA: 66.9sqm | 720.1sqft Balcony: 1.8sqm | 19.4sqft



TYPE K

2 Bedroom, 2 Bathroom

Apts: W104, W209, W314, W419, W524,

W629, W734, W839, W944

NIA: 61.4sqm | 660.9sqft




26–27 3D Apartment Plans

TYPE L1

2 Bedroom, 2 Bathroom

Apts: W105, W210, W315, W420 NIA: 61.0sqm | 656.6sqft









Floor 01-02

E101 – 1st floor E209 – 2nd floor	Type - A1	Kitchen/Living/Dining Bedroom 1 Bedroom 2 NIA	3.0 x 8.0m 2.8 x 6.0m 2.8 x 4.6m 71.6sqm	9' 11" x 26' 3" 9' 2" x 19' 8" 9' 3" x 15' 1" 770.7sqft
E102 – 1st floor E210 – 2nd floor	Type - A1	Kitchen/Living/Dining Bedroom 1 Bedroom 2 NIA	3.0 x 8.0m 2.8 x 6.0m 2.8 x 4.6m 71.6sqm	9' 11" x 26' 3" 9' 2" x 19' 8" 9' 3" x 15' 1" 770.7sqft
E103 – 1st floor E211 – 2nd floor	Type - B1	Kitchen/Living/Dining Bedroom 1 Bedroom 2 Bedroom 3 NIA	4.6 x 6.8m 2.8 x 3.5m 2.8 x 3.8m 2.8 x 3.7m 87.7sqm	14' 11" x 22' 3" 9' 3" x 11' 4" 9' 0" x 12' 4" 9' 0" x 12' 2" 934.0sqft
E104 – 1st floor E212 – 2nd floor	Туре - С	Kitchen/Living/Dining Bedroom 1 Bedroom 2 NIA	4.4 x 4.4m 2.8 x 3.9m 2.4 x 3.5m 61.7sqm	14' 6" x 14' 7" 9' 3" x 12' 10" 7' 10" x 11' 7" 664.1sqft
E105 – 1st floor E213 – 2nd floor	Type - D	Kitchen/Living/Dining Bedroom 1 Bedroom 2 NIA	3.3 x 6.5m 3.1 x 3.4m 3.1 x 3.1m 61.4sqm	10' 8" x 21' 5" 10' 0" x 11' 1" 10' 1" x 10' 4" 660.9sqft
E106 – 1st floor E214 – 2nd floor	Туре - Е	Kitchen/Living/Dining Bedroom 1 NIA	5.9 x 5.8m 3.7 x 3.7m 52.6sqm	19' 5" x 19' 0" 12' 3" x 12' 2" 566.2sqft
E107 – 1st floor E215 – 2nd floor	Type - F	Kitchen/Living/Dining Bedroom 1 NIA	3.8 x 7.1m 3.2 x 4.5m 51.2sqm	12' 7" x 23' 2" 10' 4" x 14' 10" 551.1sqft
E108 – 1st floor E216 – 2nd floor	Туре - F	Kitchen/Living/Dining Bedroom 1 NIA	3.9 x 7.1m 3.2 x 4.5m 51.5sqm	12' 10" x 23' 2" 23' 2" x 14' 10" 554.3sqft

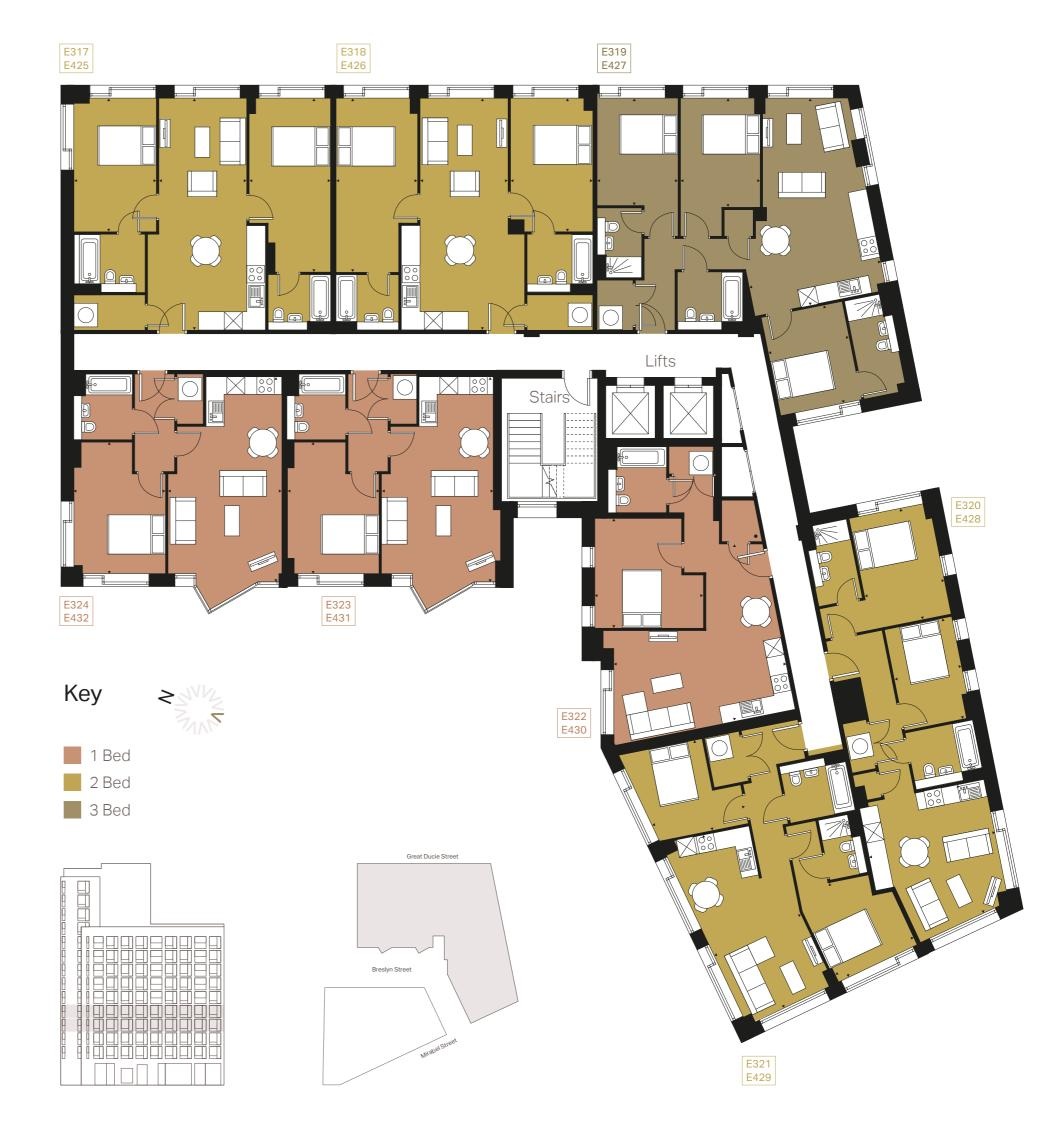






Floor 03-04

E317 – 3rd floor E425 – 4th floor	Type - A1	Kitchen/Living/Dining Bedroom 1	3.0 x 8.0m 2.8 x 6.0m	9' 11" x 26' 3" 9' 2" x 19' 8"
		Bedroom 2	2.9 x 4.7m	9'6" x 15'3"
		NIA	72.0sqm	775.0sqft
E318 – 3rd floor	Type - A1	Kitchen/Living/Dining	3.0 x 8.1m	9' 11" x 26' 6"
E426 – 4th floor		Bedroom 1	2.8 x 6.0m	9' 2" x 19' 8"
		Bedroom 2	2.8 x 4.6m	9' 3" x 15' 1"
		NIA	71.6sqm	770.7sqft
E319 – 3rd floor	Type - B1	Kitchen/Living/Dining	4.6 x 6.8m	14' 11" x 22' 3"
E427 – 4th floor		Bedroom 1	2.8 x 3.5m	9'3" x 11'4"
		Bedroom 2	2.8 x 3.8m	9' 0" x 12' 4"
		Bedroom 3	2.8 x 3.7m	9' 0" x 12' 2"
		NIA	87.7sqm	943.0sqft
E320 – 3rd floor	Type - C	Kitchen/Living/Dining	4.4 x 4.4m	14' 6" x 14' 7"
E428 – 4th floor		Bedroom 1	2.8 x 3.9m	9' 3" x 12' 10"
		Bedroom 2	2.4 x 3.5m	7' 10" x 11' 7"
		NIA	61.7sqm	664.1sqft
E321 – 3rd floor	Type - D	Kitchen/Living/Dining	3.3 x 6.6m	10'8" x 21'9"
E429 – 4th floor		Bedroom 1	3.1 x 3.4m	10'0" x 11'1"
		Bedroom 2	2.6 x 3.1m	8' 8" x 10' 4"
		NIA	61.4sqm	660.9sqft
E322 – 3rd floor	Type - E	Kitchen/Living/Dining	5.9 x 5.8m	19' 5" x 19' 0"
E430 – 4th floor		Bedroom 1	3.7 x 3.7m	12' 3" x 12' 2"
		NIA	52.6sqm	566.2sqft
E323 – 3rd floor	Type - F	Kitchen/Living/Dining	3.8 x 7.2m	12' 7" x 23' 6"
E431 – 4th floor		Bedroom 1	3.2 x 4.5m	10' 4" x 14' 10'
		NIA	51.2 sqm	551.1sqft
E324 – 3rd floor	Type - F	Kitchen/Living/Dining	3.9 x 7.0m	12' 10" x 23' 1'
				4 01 411 4 41 011
E432 – 4th floor		Bedroom 1	3.2 x 4.5m	10' 4" x 14' 9"

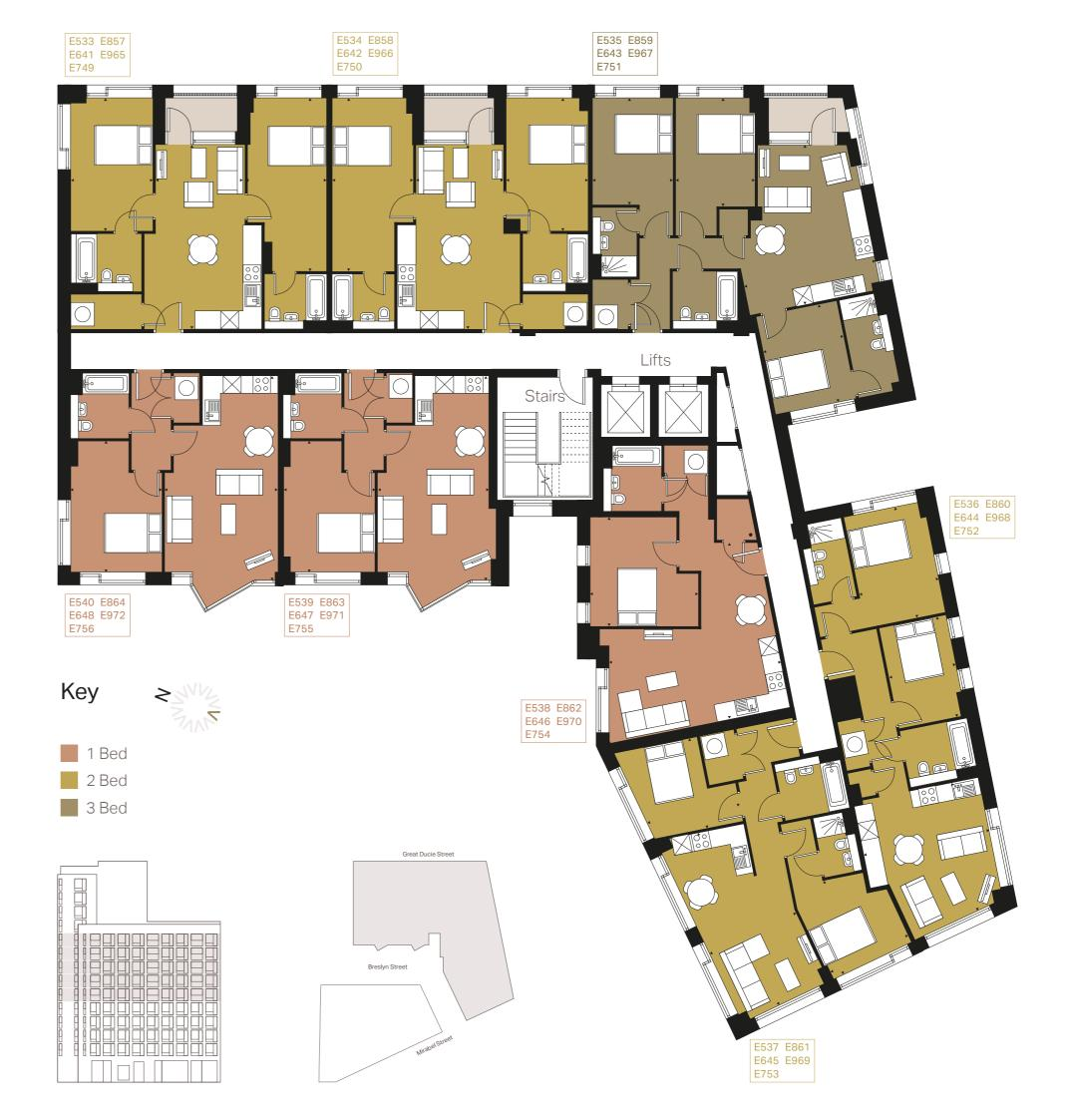






Floor 05-09

E533 - 5th floor E641 - 6th floor E749 - 7th floor E857 - 8th floor E965 - 9th floor	Type - A2	Kitchen/Living/Dining Bedroom 1 Bedroom 2 NIA Balcony	3.1 x 6.3m 2.8 x 6.1m 2.8 x 4.7m 65.6sqm 3.0sqm	10' 1" x 20' 10" 9' 0" x 19' 10" 9' 3" x 15' 3" 706.1sqft 32.3sqm
E534 - 5th floor E642 - 6th floor E750 - 7th floor E858 - 8th floor E966 - 9th floor	Type - A2	Kitchen/Living/Dining Bedroom 1 Bedroom 2 NIA Balcony	3.1 x 8.1m 2.8 x 4.7m 2.8 x 6.1m 65.2sqm 2.9sqm	10' 2" x 26' 6" 9' 3" x 15' 3" 9' 0" x 19' 10" 701.8sqft 31.2sqm
E535 - 5th floor E643 - 6th floor E751 - 7th floor E859 - 8th floor E967 - 9th floor	Type - B2	Kitchen/Living/Dining Bedroom 1 Bedroom 2 Bedroom 3 NIA Balcony	4.6 x 5.1m 2.8 x 3.5m 2.8 x 3.8m 2.8 x 3.7m 81.7sqm 3.5sqm	14' 11" x 16' 7" 9' 3" x 11' 4" 9' 0" x 12' 4" 9' 0" x 12' 4" 879.4sqft 37.7sqm
E536 - 5th floor E644 - 6th floor E752 - 7th floor E860 - 8th floor E968 - 9th floor	Type - C	Kitchen/Living/Dining Bedroom 1 Bedroom 2 NIA	4.4 x 5.0m 2.8 x 4.0m 2.4 x 3.5m 61.7sqm	14' 6" x 16' 6" 9' 3" x 13' 0" 7' 10" x 11' 7" 664.1sqft
E537 - 5th floor E645 - 6th floor E753 - 7th floor E861 - 8th floor E969 - 9th floor	Type - D	Kitchen/Living/Dining Bedroom 1 Bedroom 2 NIA	3.3 x 6.7m 3.1 x 3.4m 2.6 x 3.1m 61.4sqm	10'8" x 22'0" 10'0" x 11'1" 8'7" x 10'4" 660.9sqft
E538 - 5th floor E646 - 6th floor E754 - 7th floor E862 - 8th floor E970 - 9th floor	Туре - Е	Kitchen/Living/Dining Bedroom 1 NIA	5.9 x 5.8m 3.7 x 3.7m 52.6sqm	19' 5" x 19' 0" 12' 3" x 12' 2" 566.2sqft
E539 - 5th floor E647 - 6th floor E755 - 7th floor E863 - 8th floor E971 - 9th floor	Туре - F	Kitchen/Living/Dining Bedroom 1 NIA	3.8 x 7.2m 3.2 x 4.5m 51.2sqm	12' 7" x 23' 6" 10' 4" x 14' 10" 551.1sqft
E540 - 5th floor E648 - 6th floor E756 - 7th floor E864 - 8th floor E972 - 9th floor	Type - F	Kitchen/Living/Dining Bedroom 1 NIA	3.9 x 7.0m 3.2 x 4.5m 51.5sqm	12' 10" x 23' 1" 10' 4" x 14' 9" 554.3sqft







Floor 10

Type - C	Kitchen/Living/Dining	4.4 X 4.5m	14' 6" x 14' 11"
	Bedroom 1	2.8 x 3.9m	9' 3" x 12' 10"
	Bedroom 2	2.4 x 3.5m	7' 10" x 11' 7"
	NIA	61.7sqm	664.1sqft
Type - D	Kitchen/Living/Dining	3.2 x 6.6m	10'8" x 21'9"
	Bedroom 1	3.1 x 3.4m	10'0" x 11'1"
	Bedroom 2	3.1 x 3.1m	10' 1" x 10' 4"
	NIA	61.4sqm	660.9sqft
Type - E	Kitchen/Living/Dining Bedroom 1 NIA	5.9 x 5.8m 3.0 x 3.7m 52.6sqm	19' 5" x 19' 0" 9' 9" x. 12' 2" 564.0sqft
	Type - D	Bedroom 1 Bedroom 2 NIA Type - D Kitchen/Living/Dining Bedroom 1 Bedroom 2 NIA Type - E Kitchen/Living/Dining Bedroom 1	Bedroom 1 2.8 x 3.9m Bedroom 2 2.4 x 3.5m NIA 61.7sqm



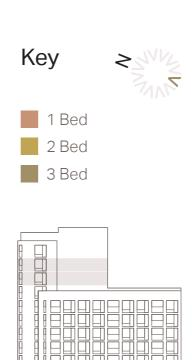




Floor 11-12

E1176 - 11th floor E1279 - 12th floor	Type - C	Kitchen/Living/Dining Bedroom 1 Bedroom 2 NIA	4.4 X 4.4m 2.8 x 3.9m 2.4 x 3.5m 61.7sqm	14' 6" x 14' 7" 9' 3" x 12' 10" 7' 10" x 11' 7" 664.1sqft
E1177 - 11th floor E1280 - 12th floor	Type - D	Kitchen/Living/Dining Bedroom 1 Bedroom 2 NIA	3.2 x 6.6m 3.1 x 3.4m 3.1 x 3.1m 61.4sqm	10'8" x 21'9" 10'0" x 11'1" 10'1" x 10'4" 660.9sqft
E1178 - 11th floor E1281 - 12th floor	Type - E	Kitchen/Living/Dining Bedroom 1 NIA	5.9 x 5.8m 3.0 x 3.7m 52.6sqm	19' 5" x 19' 0" 9' 9" x 12' 2" 564.0sqft

ize may vary. All measurements may sare not intended for use for carpet/Consultant for further information.



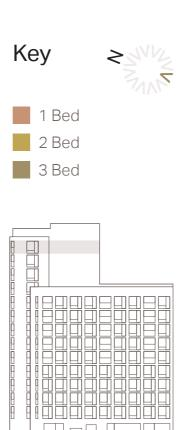






Floor 13

E1382 - 13th floor	Type - C	Kitchen/Living/Dining Bedroom 1 Bedroom 2 NIA	4.4 X 4.5m 2.8 x 3.9m 2.4 x 3.5m 61.7sqm	14' 6" x 14' 11" 9' 7" x 12' 10" 7' 10" x 11' 7" 664.1sqft
E1383 - 13th floor	Type - D	Kitchen/Living/Dining Bedroom 1 Bedroom 2 NIA	3.2 x 6.6m 3.1 x 3.4m 3.0 x 3.2m 61.4sqm	10'8" x 21'9" 10'0" x 11'1" 9'11" x 10'8" 660.9sqft
E1384 - 13th floor	Type - E	Kitchen/Living/Dining Bedroom 1 NIA	5.9 x 5.8m 3.7 x 3.7m 50.8sqm	19' 5" x 19' 0" 12' 1" x 12' 1" 546.8sqft





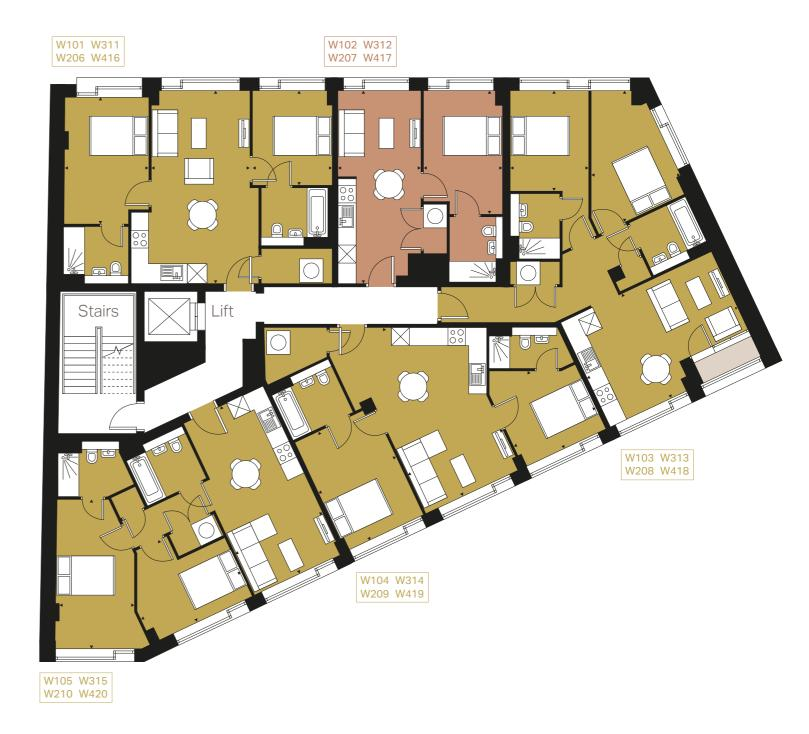
40-41

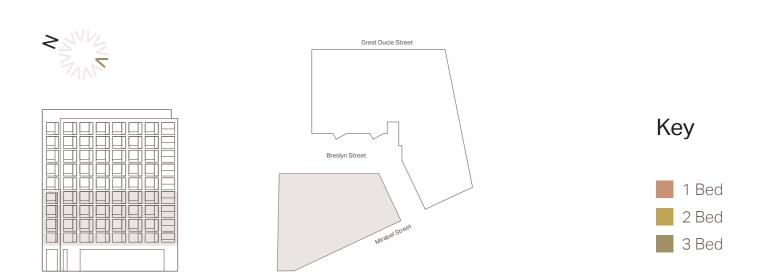




Floor 01-04

W101 – 1st floor	Type - G	Kitchen/Living/Dining	3.4 x 6.9m	11' 2" x 21' 7"
W206 – 2nd floor		Bedroom 1	2.9 x 4.4m	9' 5" x 14' 4"
W311 - 3rd floor		Bedroom 2	2.8 x 3.4m	9' 0" x 10' 8"
W416 - 4th floor		NIA	61.6sqm	663.1sqft
W102 – 1st floor W207 – 2nd floor W312 - 3rd floor W417 - 4th floor	Type - H	Kitchen/Living/Dining Bedroom 1 NIA	2.9 x 6.6m 2.8 x 4.2m 37.4sqm	9' 5" x 21' 10" 9' 2" x 13' 11" 402.6sqft
W103 – 1st floor W208 – 2nd floor W313 - 3rd floor W418 - 4th floor	Type - J	Kitchen/Living/Dining Bedroom 1 Bedroom 2 NIA Balcony	5.7 x 4.0m 2.7 x 3.5m 3.0 x 4.3m 66.9sqm 1.8sqm	18' 10" x 13' 3" 8' 10" x 11' 4" 9' 10" x 14' 2" 720.1sqft 19.4sqft
W104 – 1st floor	Type - K	Kitchen/Living/Dining	3.6 x 6.5m	11' 11" x 21' 3"
W209 – 2nd floor		Bedroom 1	2.9 x 4.4m	9' 7" x 14' 5"
W314 - 3rd floor		Bedroom 2	3.1 x 3.1m	10' 2" x 10' 3"
W419 - 4th floor		NIA	61.4sqm	660.9sqft
W105 – 1st floor	Type - L1	Kitchen/Living/Dining	3.4 x 6.7m	11' 2" x 21' 10"
W210 – 2nd floor		Bedroom 1	2.7 x 5.4m	8' 10" x 17' 10"
W315 - 3rd floor		Bedroom 2	2.3 x 3.8m	7' 5" x 12' 5"
W420 - 4th floor		NIA	61.0sqm	656.6sqft









Floor 05-09

W521 - 5th floor W626 - 6th floor W731 - 7th floor W836 - 8th floor W941 - 9th floor	Type - G	Kitchen/Living/Dining Bedroom 1 Bedroom 2 NIA	3.4 x 6.9m 2.9 x 4.4m 2.8 x 3.4m 61.6sqm	11' 2" x 21' 7" 9' 5" x 14' 4" 9' 0" x 10' 8" 663.1sqft
W522- 5th floor W627 - 6th floor W732 - 7th floor W837 - 8th floor W942 - 9th floor	Type - H	Kitchen/Living/Dining Bedroom 1 NIA	2.9 x 6.6m 2.8 x 4.2m 37.4sqm	9' 5" x 21' 10" 9' 2" x 13' 11" 402.6sqft
W523 - 5th floor W628 - 6th floor W733 - 7th floor W838 - 8th floor W943 - 9th floor	Type - J	Kitchen/Living/Dining Bedroom 1 Bedroom 2 NIA Balcony	5.7 x 4.0m 2.7 x 3.5m 3.0 x 4.3m 66.9sqm 1.8sqm	18' 10" x 13' 3" 8' 10" x 11' 4" 9' 10" x 14' 2" 720.1sqft 19.4sqft
W524 - 5th floor W629 - 6th floor W734 - 7th floor W839 - 8th floor W944 - 9th floor	Туре - К	Kitchen/Living/Dining Bedroom 1 Bedroom 2 NIA	3.4 x 6.5m 2.9 x 4.4m 2.3 x 3.8m 61.4sqm	11' 2" x 21' 3" 9' 7" x 14' 5" 7' 5" x 12' 5" 660.9sqft



