
Victoria Riverside


Crown View

CROWN VIEW

Floor Plans







CROWN VIEW

CROWN VIEW

Set in between the greenery of the Irk River Valley and the hustle and bustle of the city centre, this landmark development is home to over 634 new apartments, townhouses and maisonettes in Manchester's characterful Red Bank neighbourhood.

Victoria Riverside



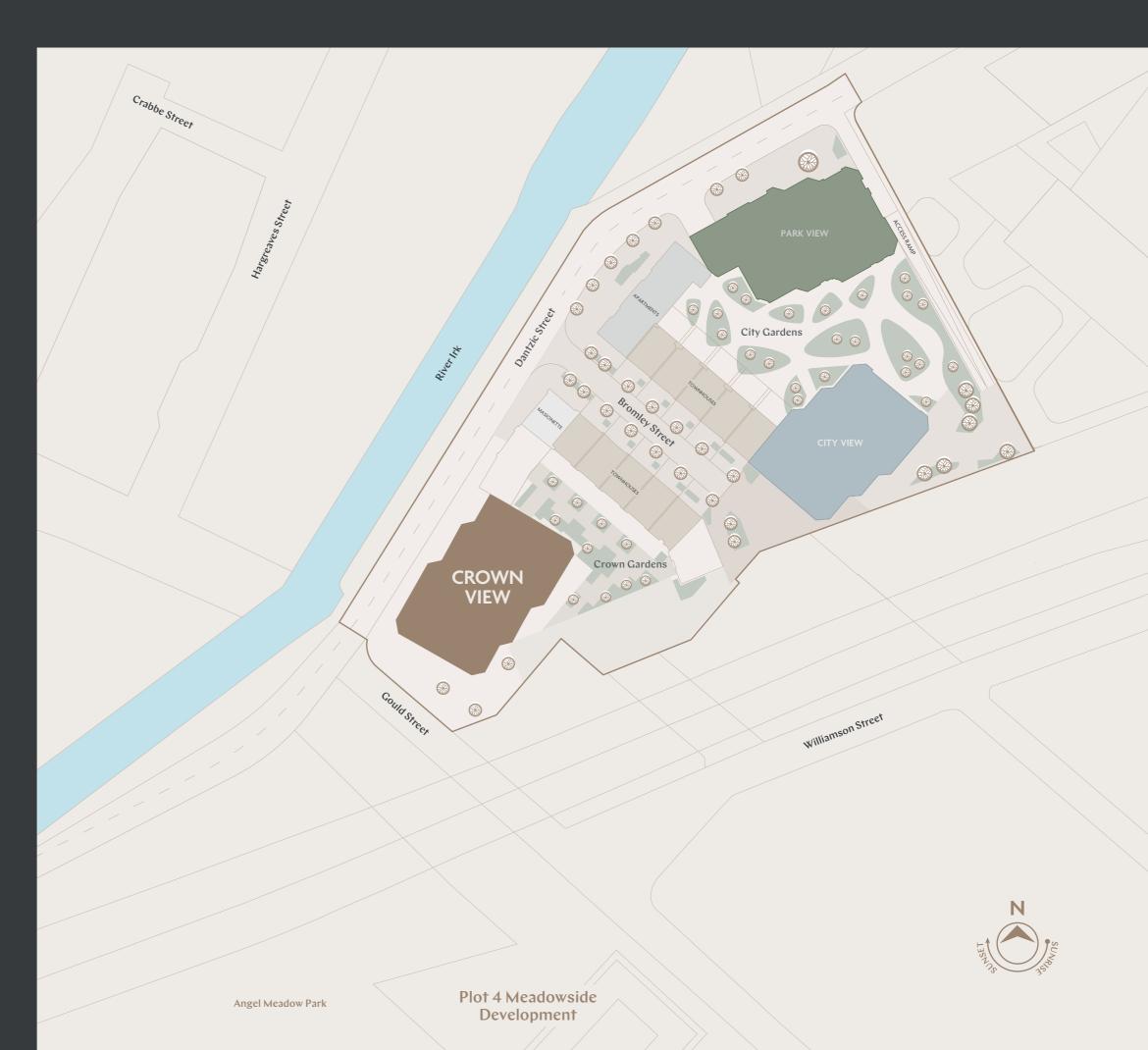
CROWN VIEW

CROWN VIEW

06

At the forefront of the Victoria Riverside development and towering at 37 storeys, Crown View is the tallest of the three towers offering undisturbed views of the city skyline.

The gateway to the emerging Red Bank neighbourhood, Crown tower blends city living with river park at its heart. The 275-apartments tower boasts over 4,500 sq ft of exclusive, private amenity featuring co-working spaces, resident's bar and lounge, gym and yoga studio, co-working spaces and private dining.





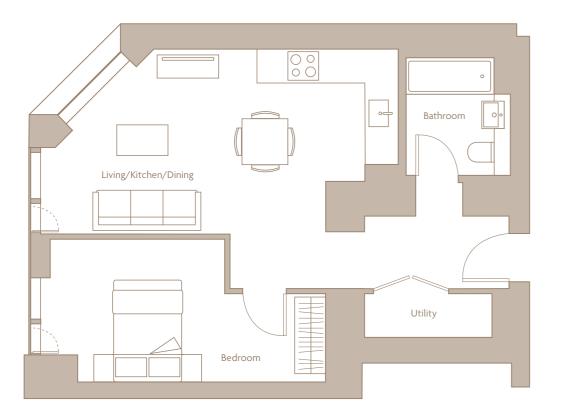
APARTMENT 03 FEATURES ON FLOORS 03 - 36

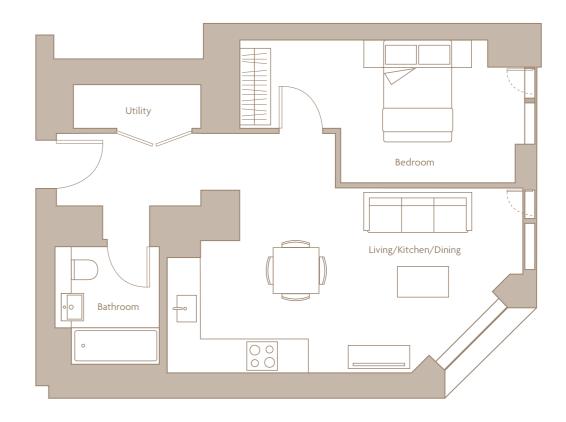
1 BED APARTMENT

CROWN VIEW

APARTMENT 07 FEATURES ON FLOORS 03 - 36

1 BED APARTMENT





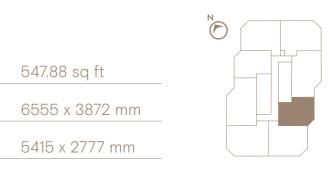
Internal Areas	50.8 sq m	546.8 sq ft
Living/ Kitchen/ Dining		6684 x 3598 mm
Bedroom 1		5359 x 2772 mm



Internal Areas	50.9 sq m
Living/ Kitchen/ Dining	
Bedroom 1	

CROWN VIEW





APARTMENT 01 FEATURES ON FLOORS 03 - 36

2 BED APARTMENT

Utility

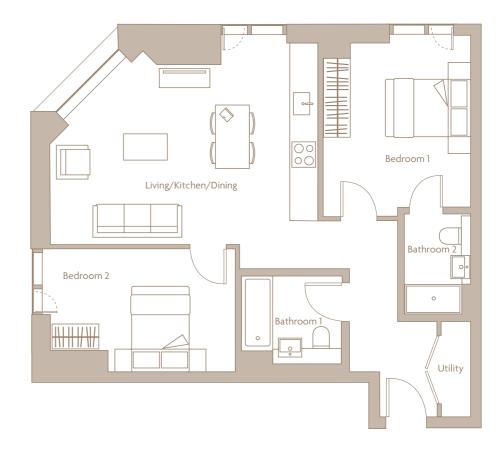
Internal Areas	70.3 sq m	756.70 sq ft
Living/ Kitchen/ Dining		6667 x 3771 mm
Bedroom 1		4171 x 2950 mm
Bedroom 2		3968 x 3433 mm



CROWN VIEW

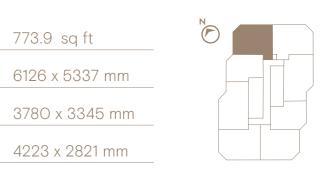
APARTMENT 04 FEATURES ON FLOORS 03 - 36

2 BED APARTMENT



×			
		/	ļ

Internal Areas	71.9 sq m
Living/ Kitchen/ Dining	
Bedroom 1	
Bedroom 2	





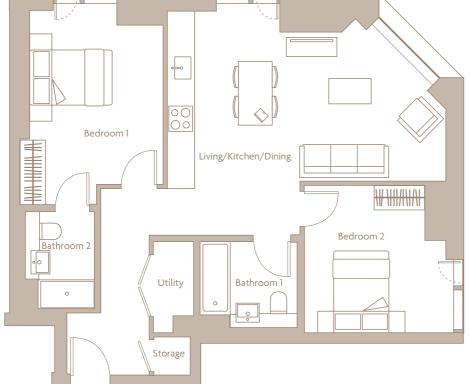
Residents' Lounge & Gym



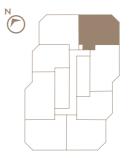
CROWN VIEW

APARTMENT 05 FEATURES ON FLOORS 03 - 36

2 BED APARTMENT

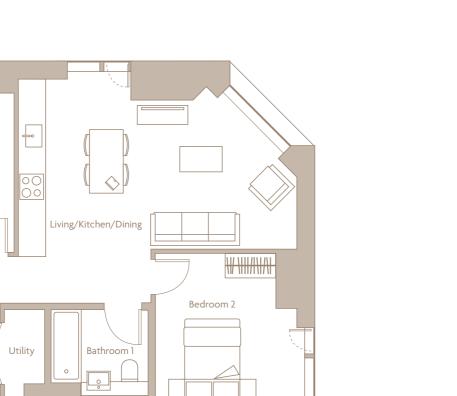


Internal Areas	73.9 sq m	795.45 sq ft
Living/ Kitchen/ Dining		6577 x 5385 mm
Bedroom 1		4705 x 3376 mm
Bedroom 2		3505 x 3329 mm



CROWN VIEW

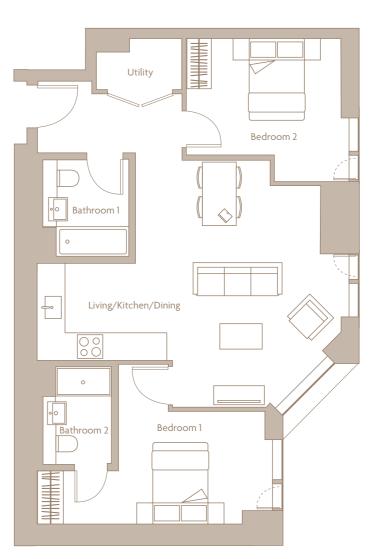
75.7 sq m **Internal Areas** Living/ Kitchen/ Dining Bedroom 1 Bedroom 2

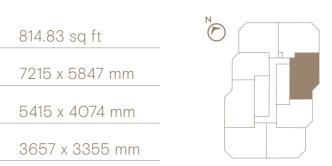


FEATURES ON FLOORS 03 - 36 **2 BED APARTMENT**

CROWN VIEW

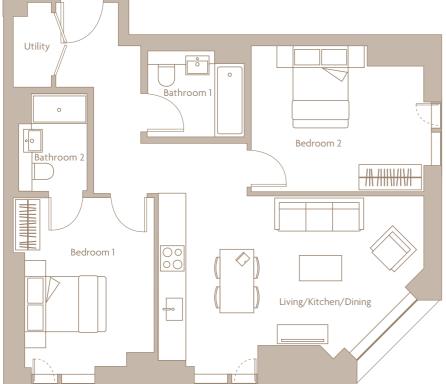
APARTMENT 06



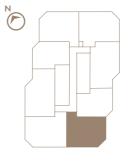


APARTMENT 08 FEATURES ON FLOORS 03 - 36

2 BED APARTMENT



Internal Areas	71.2 sq m	766.39 sq ft
Living/ Kitchen/ Dining		6270 x 5361 mm
Bedroom 1		3968 x 3319 mm
Bedroom 2		4075 x 3296 mm

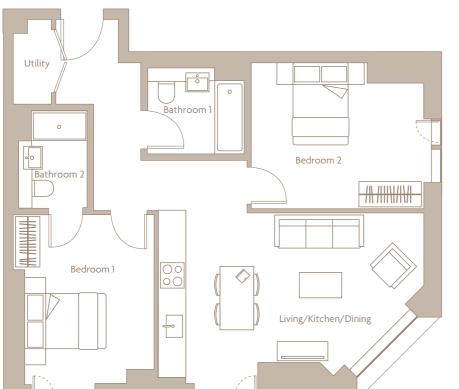


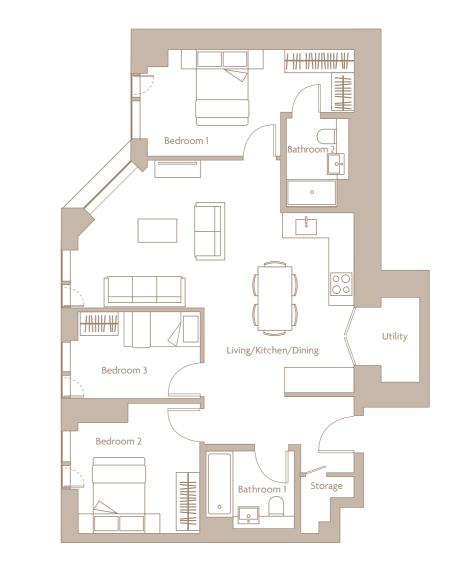
CROWN VIEW

Internal Areas 86.9 sq m Living/ Kitchen/ Dining Bedroom 1 Bedroom 2 Bedroom 3

APARTMENT 02 FEATURES ON FLOORS 03 - 36

3 BED APARTMENT






935 sq ft N C 7478 x 7159 mm 5359 x 3064 mm 3419 x 3172 mm 3172 x 2250 mm



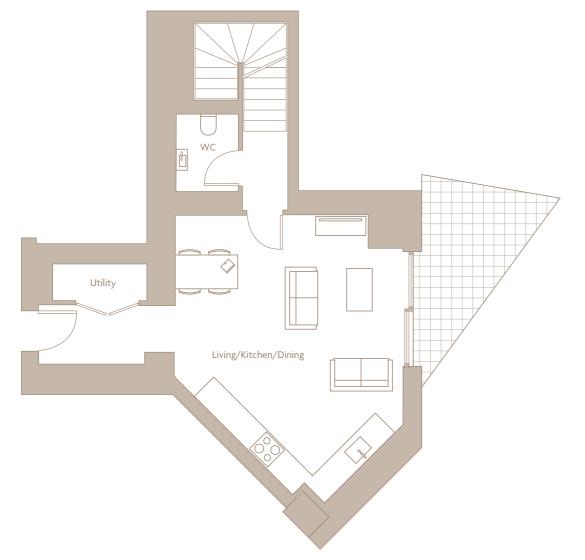
CROWN VIEW





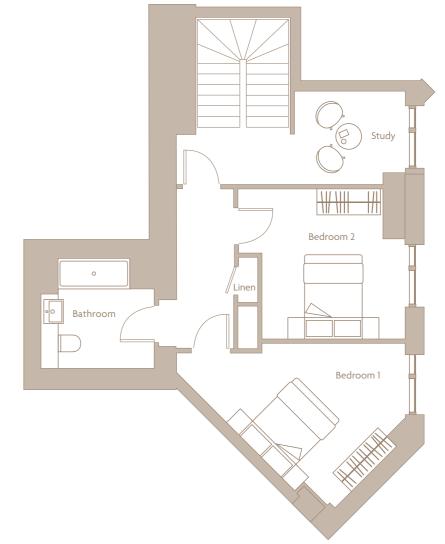
APARTMENT 03 COVERS FLOORS 1 AND 2

2 BED DUPLEX LEVEL 1



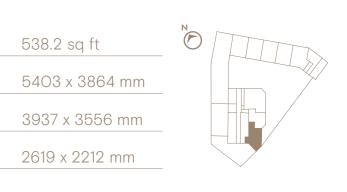


LEVEL 2



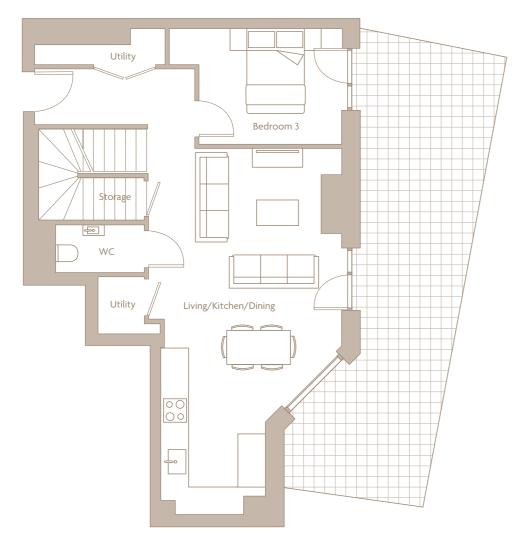
50 sq m

21



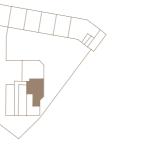
APARTMENT 02 COVERS FLOORS 1 AND 2

3 BED DUPLEX LEVEL 1



o Bathroom 2
o Bathroom 1

Internal Areas	61.3 sq m	659.83 sq ft
Living/ Kitchen/ Dining		8643 x 4560 mm
Bedroom 3		4068 x 2731 mm

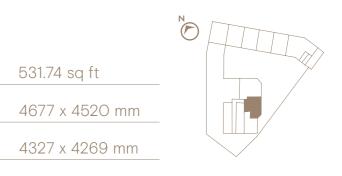


Internal Areas	49.4 sq m
Bedroom 1	
Bedroom 2	

LEVEL 2







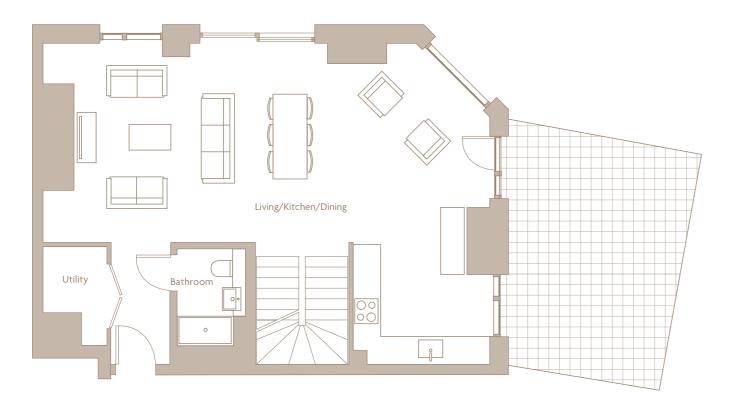
APARTMENT 01 COVERS FLOORS 1 AND 2

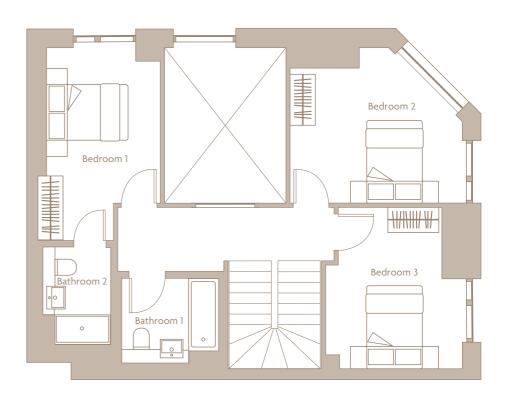


CROWN VIEW

CROWN VIEW

LEVEL 2



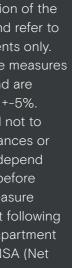









Floorplans are intended to give a general indication of the proposed floor layout and refer to approximate measurements only. All stated dimensions are measures from the arrow points and are subject to tolerances of +-5%. You are strongly advised not to order any carpets, appliances or any other goods which depend on accurate dimension before carrying out a check measure within your reserved plot following build completion. Total apartment dimension are given in NSA (Net Sales Area).





Victoria Riverside